Getting set up for Mobile Banking:

You will need to do 2 things to use the new Mobile App:

- 1) Delete your old Century app. Now download the new app from your own Apple or Android app store. It will be effective on September 1st.
- 2) To establish your new Username and Password, you will need to set these up in the new Online Banking service that you can access through our website. That name and password will be the same for your Mobile. See instructions below when you go to our website and go to the Online Banking login box.

Cheat Sheet for New Online Banking setup NetTeller Username is your current Primary Acct # used to access homebanking: Acct # For your initial temporary password use ccu# with the last 4 digits of your SS#. Ex: ccu#XXXX Read and accept the agreement. Choose a New NetTeller Username Setup your New Password Enter current password from step 2 ccu#XXXX Enter your New Password: Choose a Security image and set up challenge questions. *You will always see a chosen image to

Enter Your Account number

This Username must be:

- Minimum 6 digits
- Can't be your Acct #
- Must begin with a letter
- Can be alpha or numeric
- No special characters
- Is Not Case Sensitive

New Password must be:

- Minimum 8 digits
- Need at least 1 alpha
- Need at least 1 numeric
- Can have special characters (not @)
- Password Is Case Sensitive

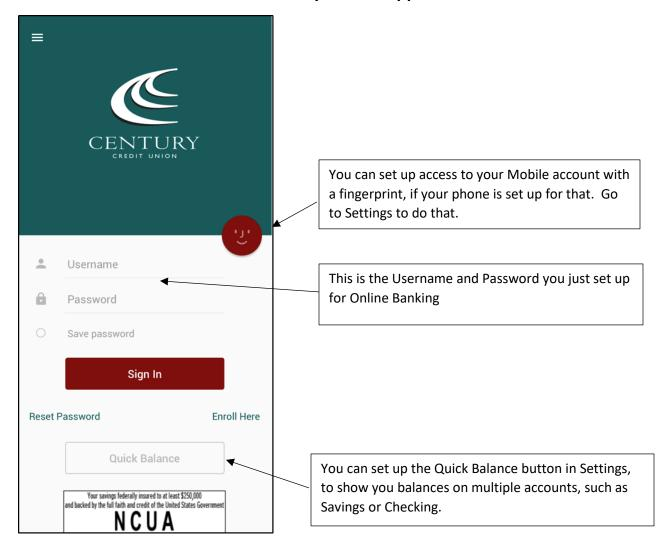
Now that you have that, you are ready to access the new Mobile app.

*You will establish a Password Reset Question

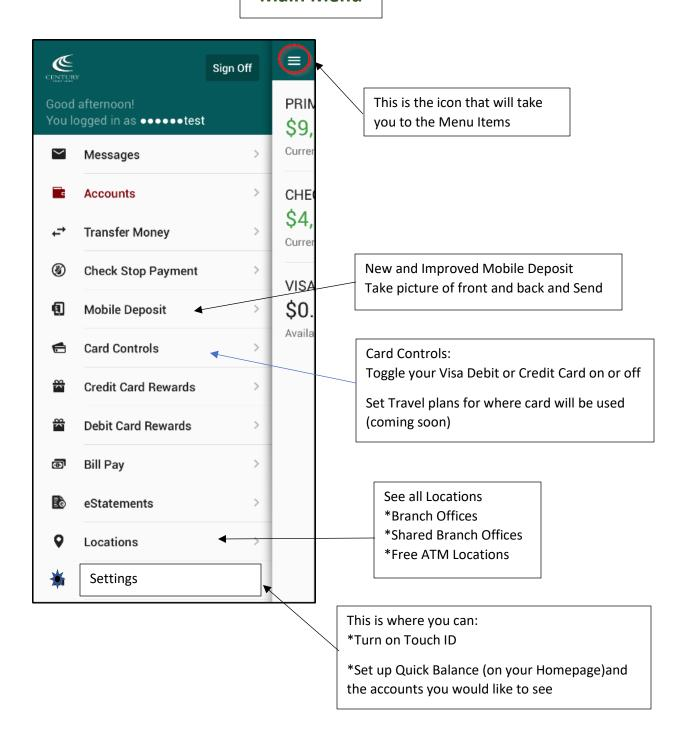
*You will have 3 questions for security

verify the site

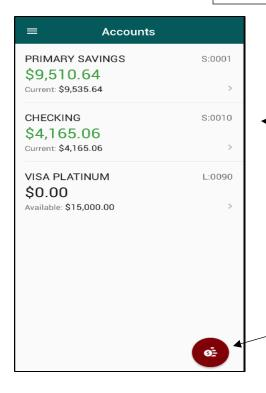
This is the home screen for the Century Mobile App



Main Menu



Accounts Page

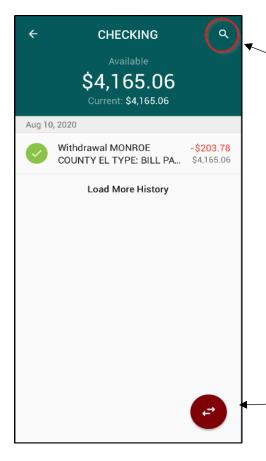


See All of your accounts and their Share type #s

Click on any account to see the History

This is a Quick Transaction button that allows you to

- * Transfer Money
- * Pay Bills
- * Do Mobile deposit



This is a Quick Search button that allows you to search an amount, a name or a time period in history.

There is a calendar that you can use by touching the 'From' date to the "To" date.

This is a Quick Transfer button while you're on an account screen